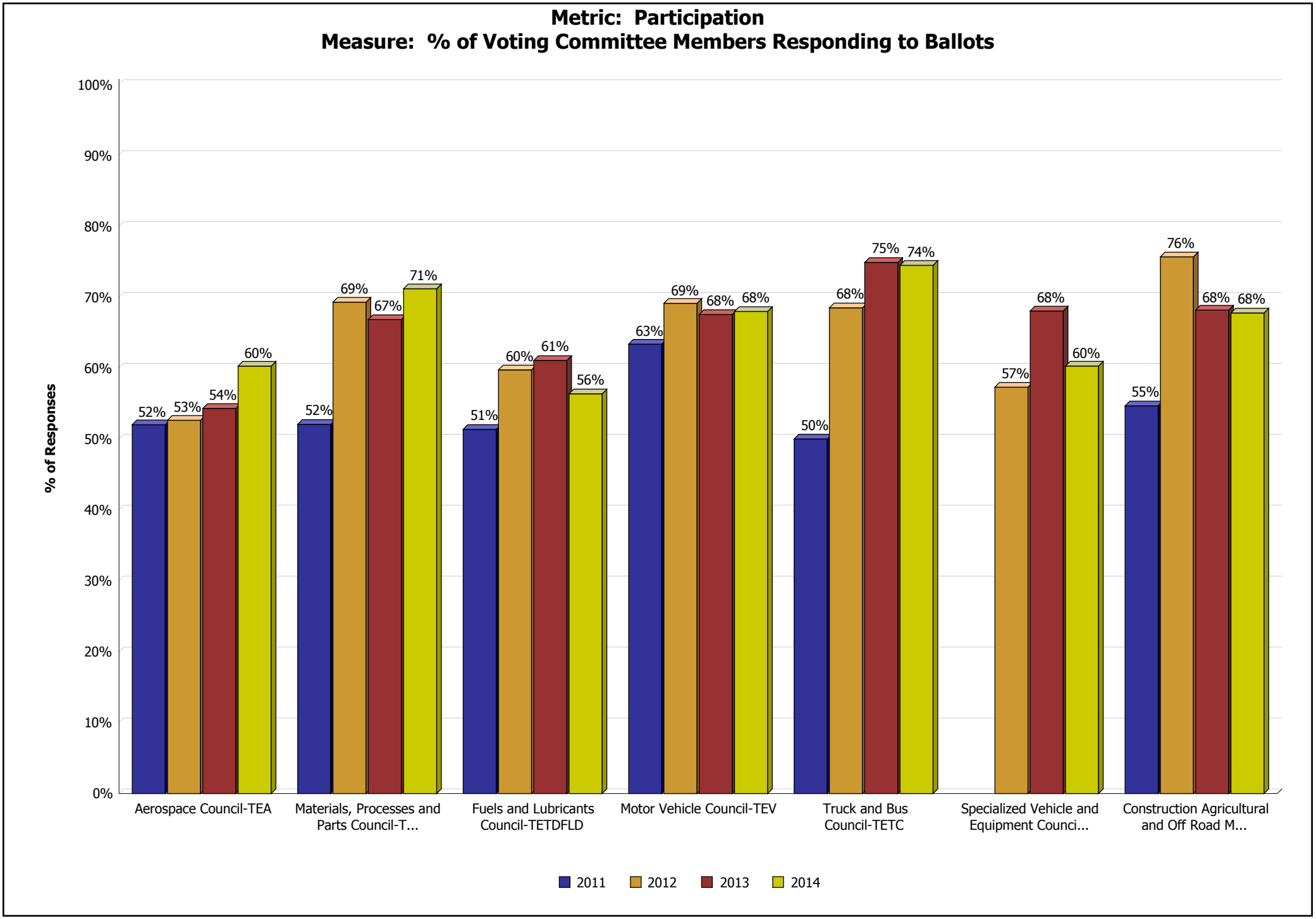
Metric: Participation
Measure: % of Voting Committee Members Responding to Ballots
% of Responses
100%
90%
80%
70%
60%
50%
40%
30%
20%
10%
0%
52%
53%
54%
60%
52%
69%
67%
71%
51%
60%
61%
56%
63%
69%
68%
68%
50%
68%
75%
74%
57%
68%
60%
55%
76%
68%
68%
Aerospace Council-TEA
Materials, Processes and Parts Council-T...
Fuels and Lubricants Council-TETDFLD
Motor Vehicle Council-TEV
Truck and Bus Council-TETC
Specialized Vehicle and Equipment Counci...
Construction Agricultural and Off Road M...
2011
2012
2013
2014

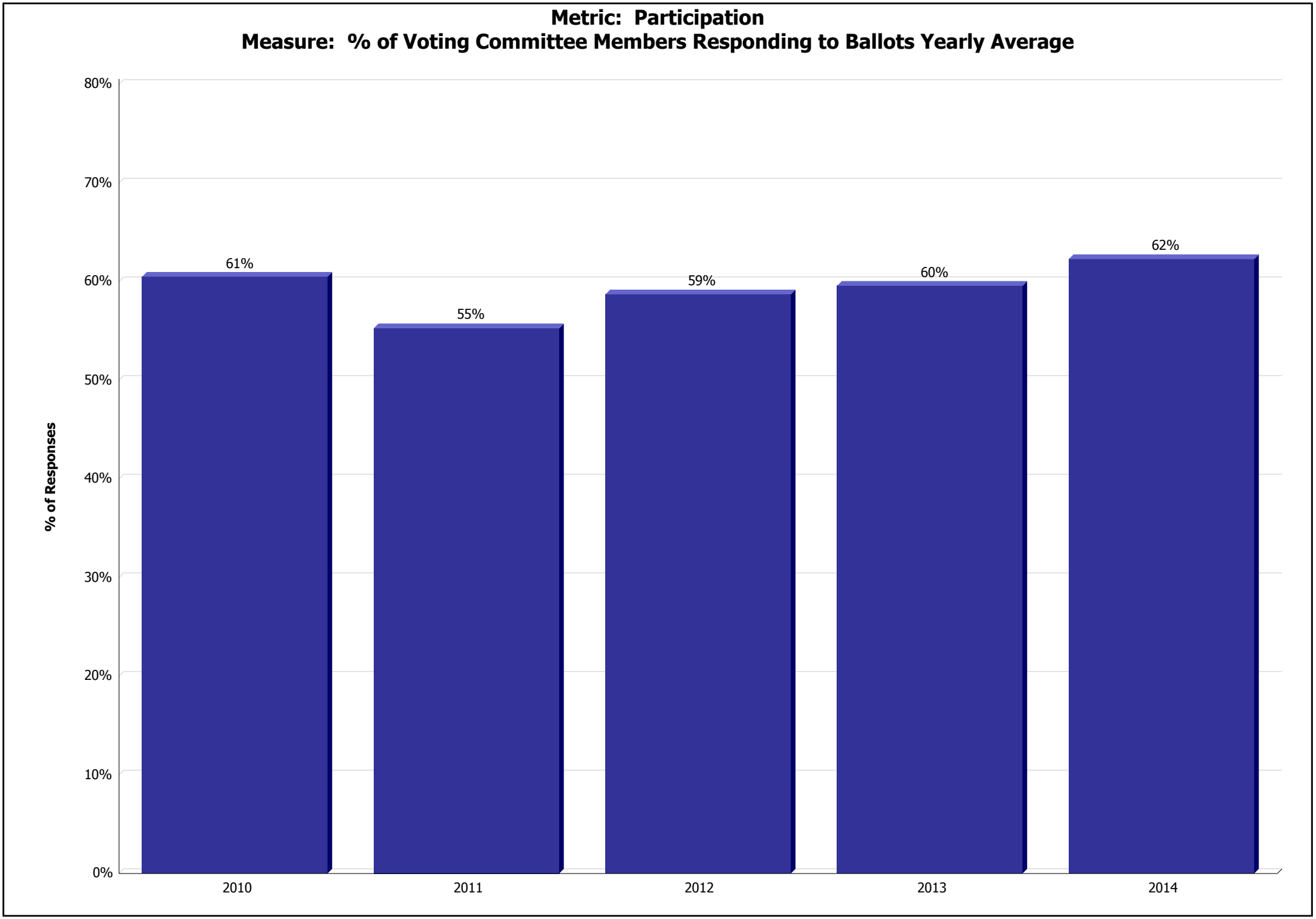
Metric: Participation
Measure: % of Voting Committee Members Responding to Ballots Yearly Average
% of Responses
80%
70%
60%
50%
40%
30%
20%
10%
0%
61%
55%
59%
60%
62%
2010
2011
2012
2013
2014

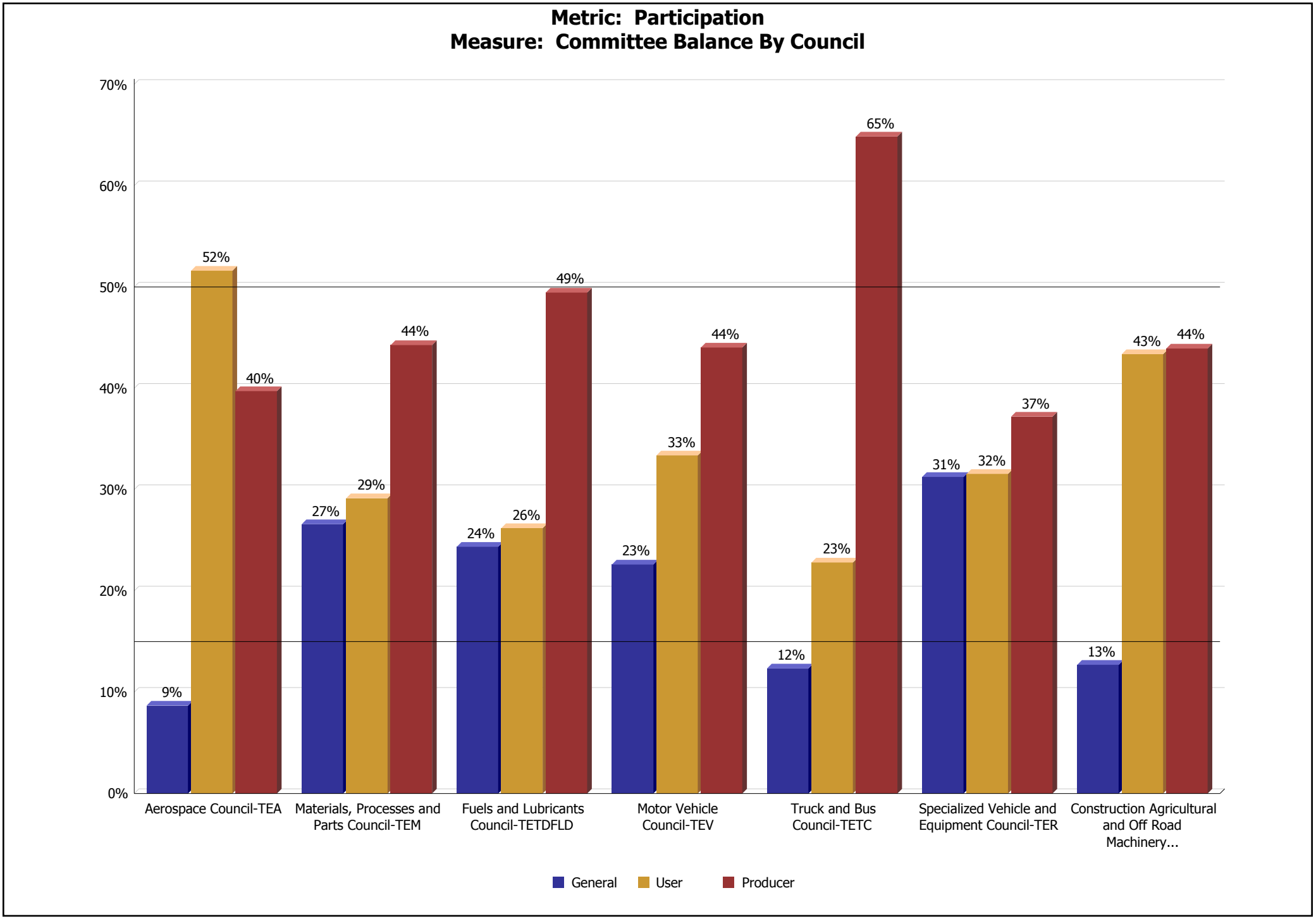
Metric: Participation
Measure: Committee Balance By Council
70%
60%
50%
40%
30%
20%
10%
0%
9%
52%
40%
27%
29%
44%
24%
26%
49%
23%
33%
44%
12%
23%
65%
31%
32%
37%
13%
43%
44%
Aerospace Council-TEA
Materials, Processes and Parts Council-TEM
Fuels and Lubricants Council-TETDFLD
Motor Vehicle Council-TEV
Truck and Bus Council-TETC
Specialized Vehicle and Equipment Council-TER
Construction Agricultural and Off Road Machinery...
General
User
Producer

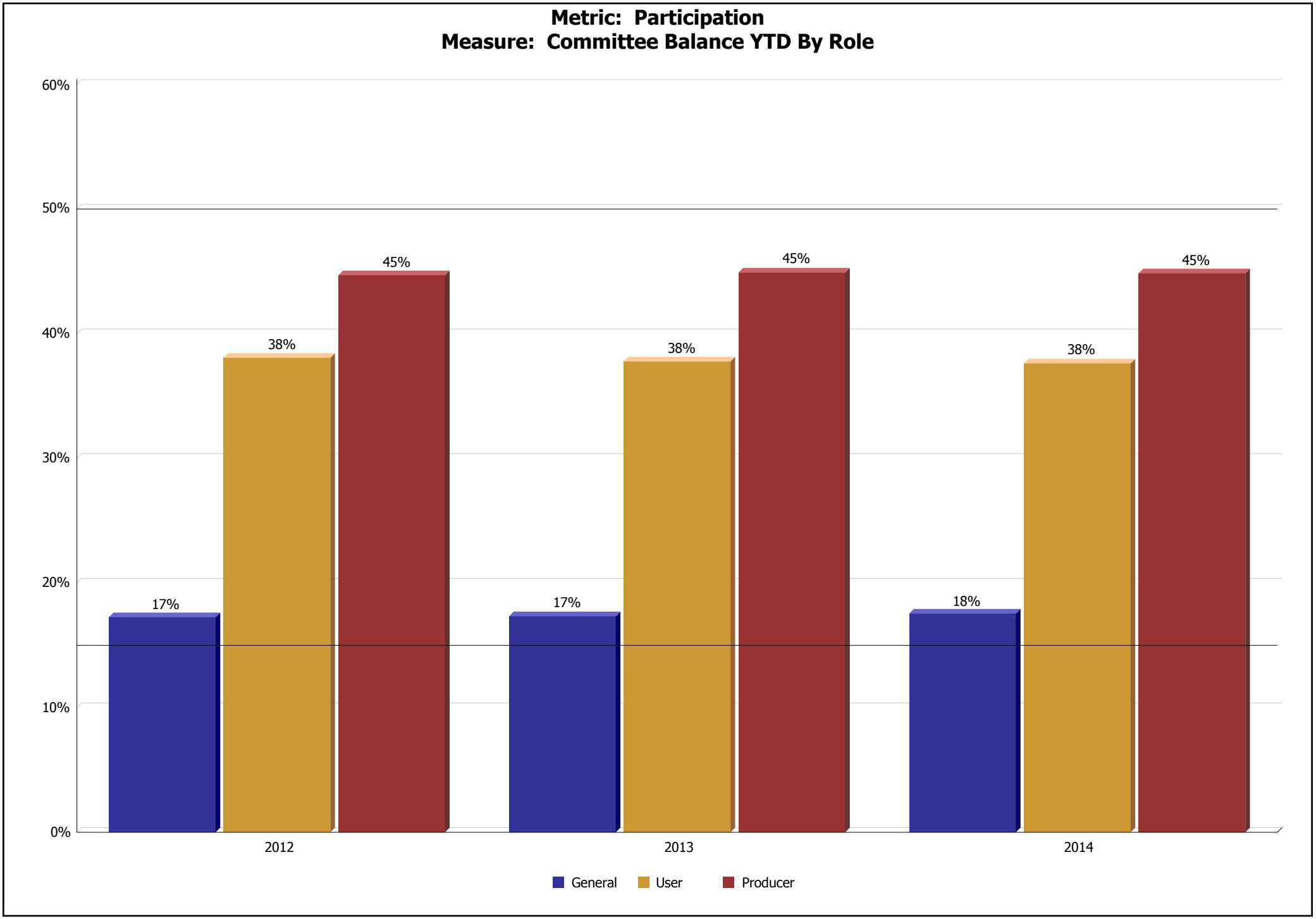
Metric: Participation
Measure: Committee Balance YTD By Role
60%
50%
40%
30%
20%
10%
0%
17%
38%
45%
17%
38%
45%
18%
38%
45%
2012
2013
2014
General
User
Producer

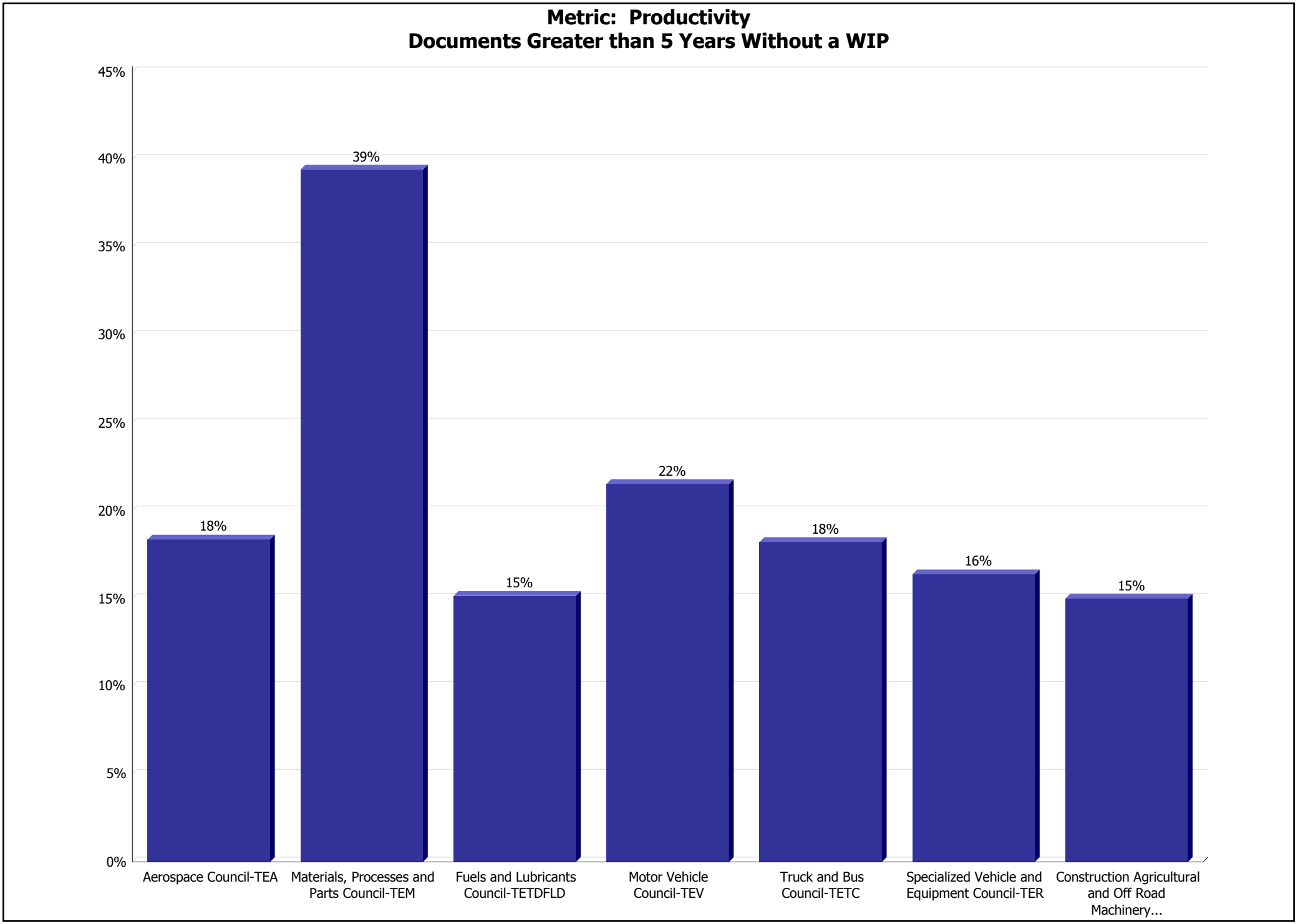
Metric: Productivity
Documents Greater than 5 Years Without a WIP
45%
40%
35%
30%
25%
20%
15%
10%
5%
0%
18%
39%
15%
22%
18%
16%
15%
Aerospace Council-TEA
Materials, Processes and Parts Council-TEM
Fuels and Lubricants Council-TETDFLD
Motor Vehicle Council-TEV
Truck and Bus Council-TETC
Specialized Vehicle and Equipment Council-TER
Construction Agricultural and Off Road Machinery...

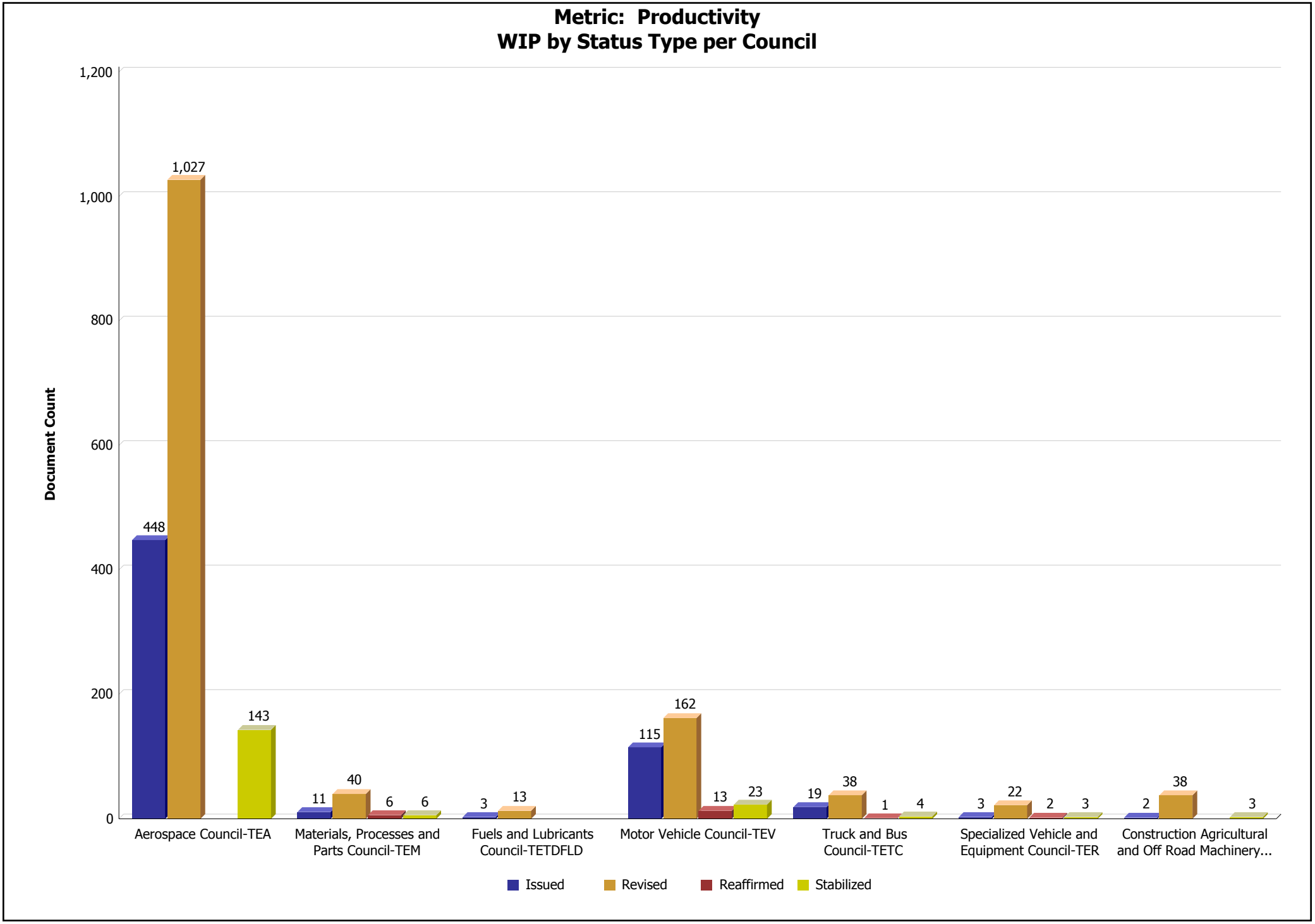
Metric: Productivity
WIP by Status Type per Council
Document Count
1,200
1,000
800
600
400
200
0
448
1,027
143
11
40
6
6
3
13
115
162
13
23
19
38
1
4
3
22
2
3
2
38
3
Aerospace Council-TEA
Materials, Processes and Parts Council-TEM
Fuels and Lubricants Council-TETDFLD
Motor Vehicle Council-TEV
Truck and Bus Council-TETC
Specialized Vehicle and Equipment Council-TER
Construction Agricultural and Off Road Machinery...
Issued
Revised
Reaffirmed
Stabilized

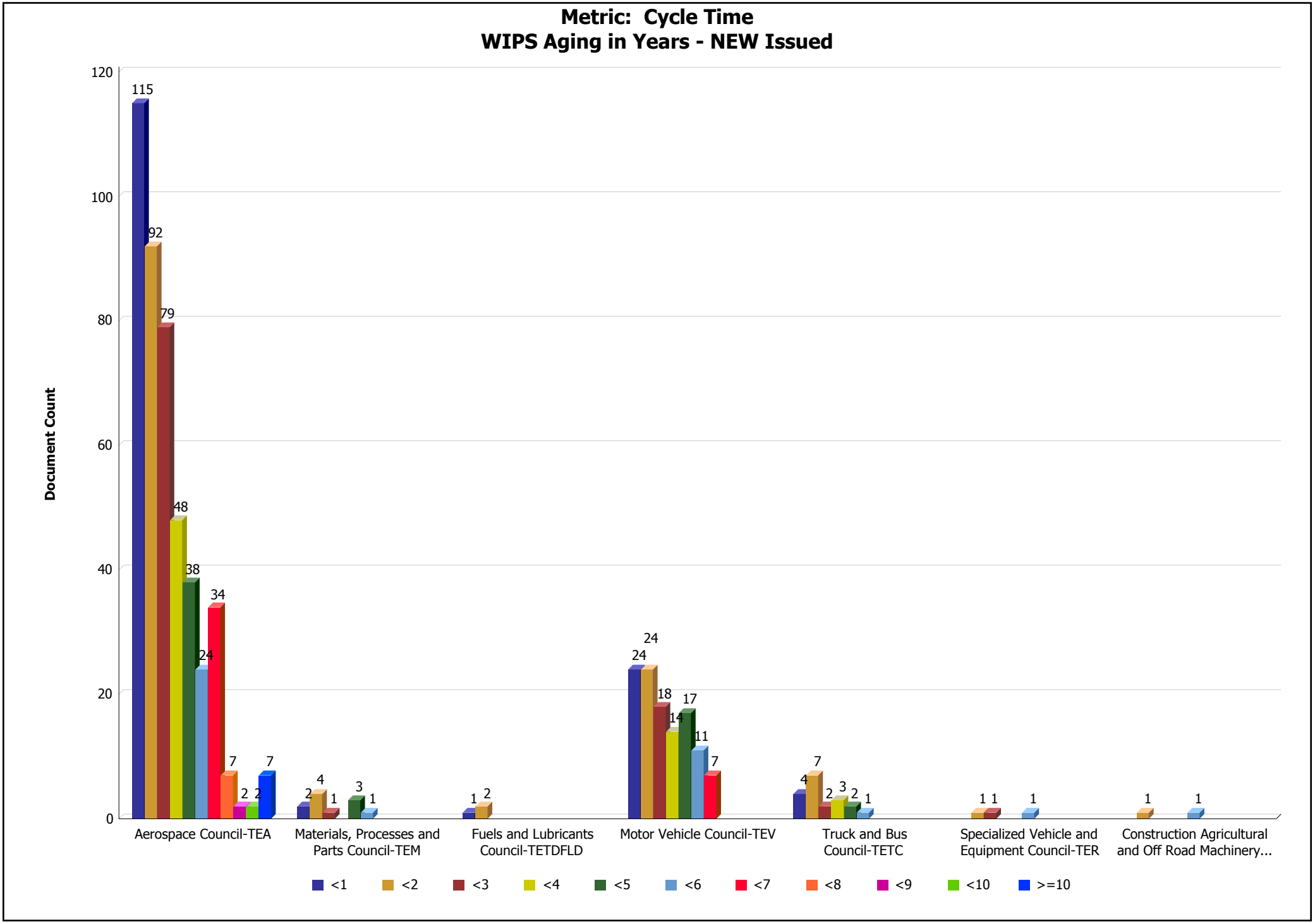
Metric: Cycle Time
WIPS Aging in Years - NEW Issued
Document Count
120
100
80
60
40
20
0
115
92
79
48
38
24
34
7
2
2
7
2
4
1
3
1
1
2
24
24
18
14
17
11
7
4
7
2
3
2
1
1
1
1
1
Aerospace Council-TEA
Materials, Processes and Parts Council-TEM
Fuels and Lubricants Council-TETDFLD
Motor Vehicle Council-TEV
Truck and Bus Council-TETC
Specialized Vehicle and Equipment Council-TER
Construction Agricultural and Off Road Machinery...
<1
<2
<3
<4
<5
<6
<7
<8
<9
<10
>=10

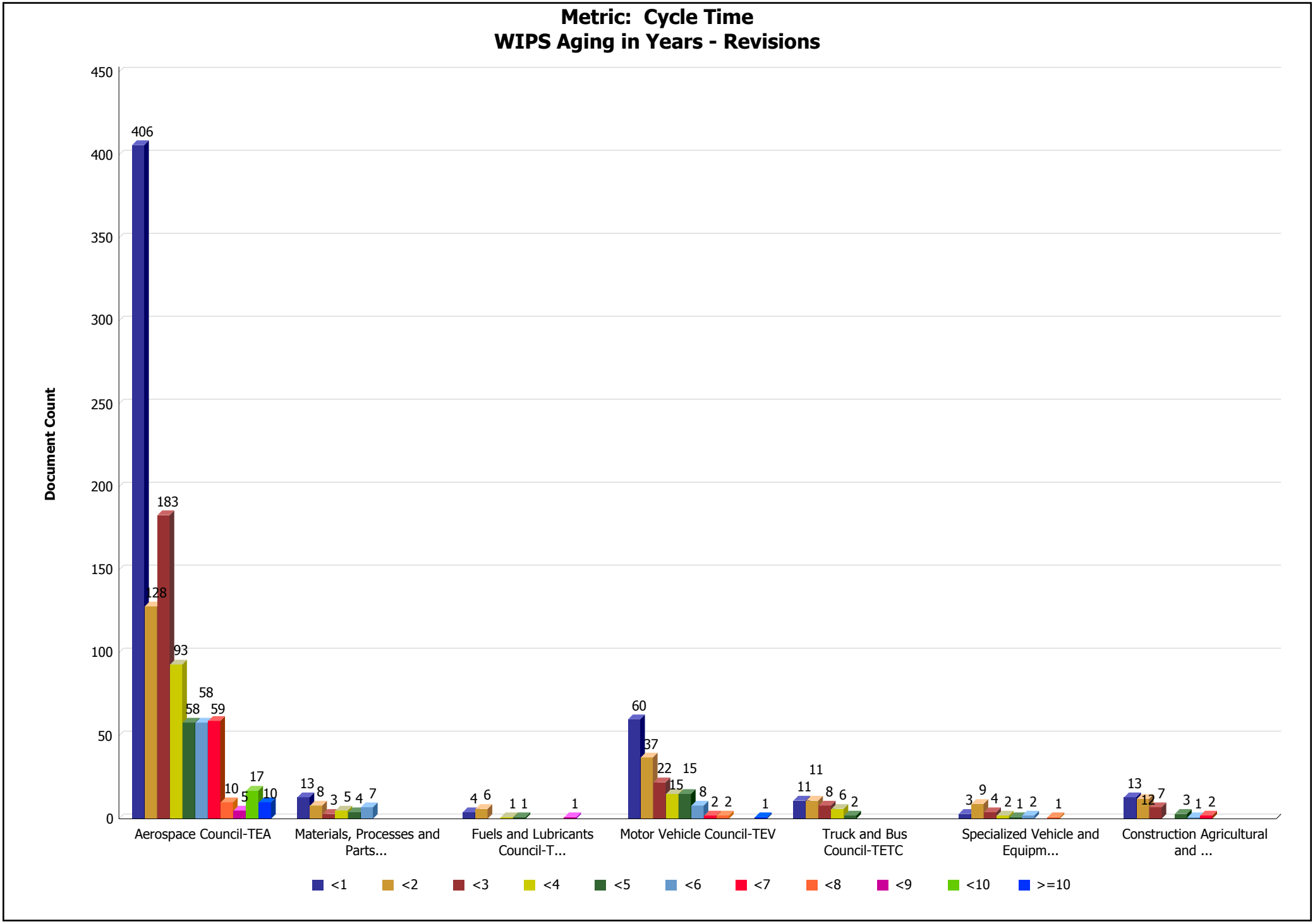
Metric: Cycle Time
WIPS Aging in Years - Revisions
Document Count
450
400
350
300
250
200
150
100
50
0
406
128
183
93
58
58
59
10
5
17
10
13
8
3
5
4
7
4
6
1
1
1
60
37
22
15
15
8
2
2
1
11
11
8
6
2
3
9
4
2
1
2
1
13
12
7
3
1
2
Aerospace Council-TEA
Materials, Processes and Parts...
Fuels and Lubricants Council-T...
Motor Vehicle Council-TEV
Truck and Bus Council-TETC
Specialized Vehicle and Equipm...
Construction Agricultural and ...
<1
<2
<3
<4
<5
<6
<7
<8
<9
<10
>=10

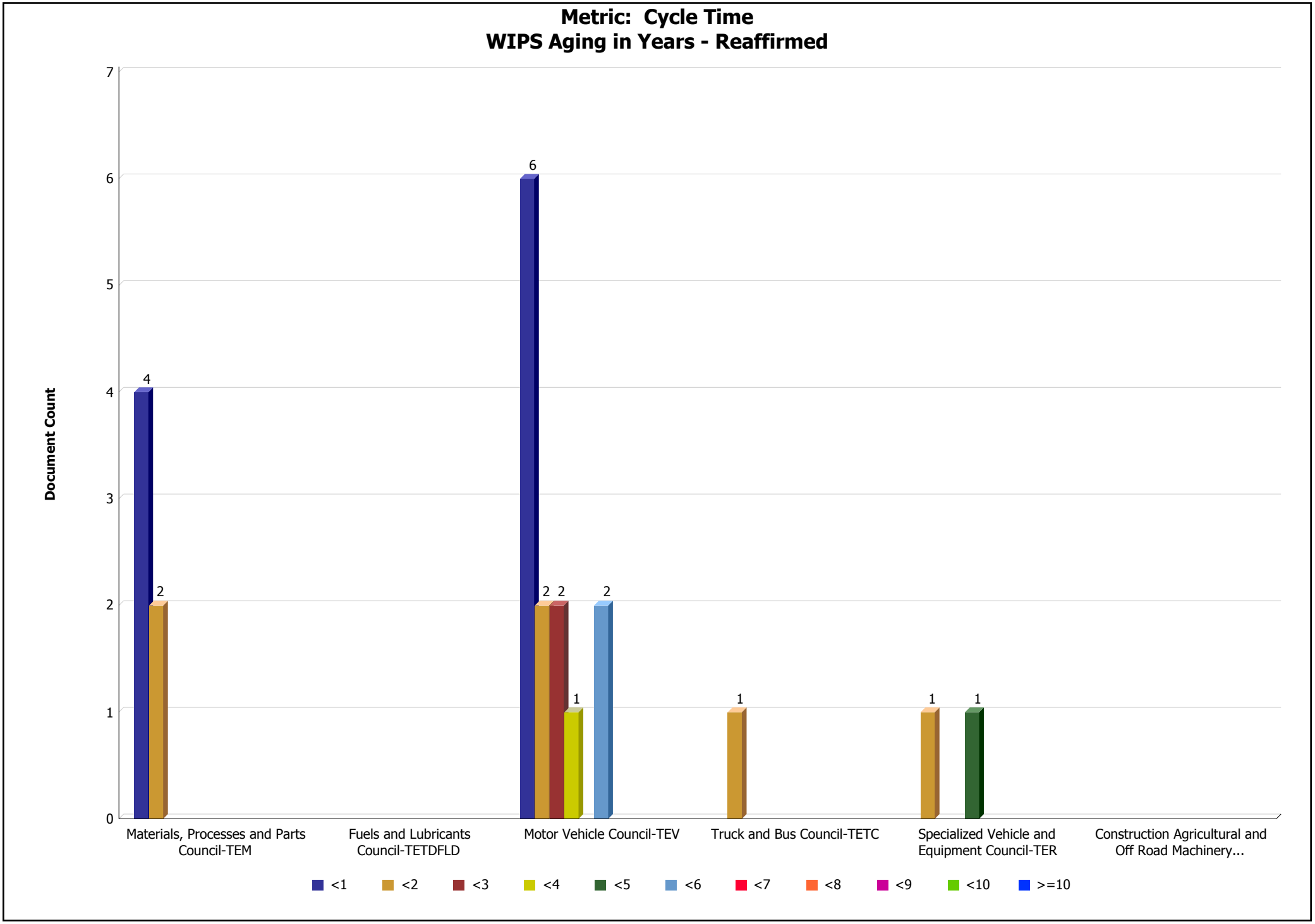
Metric: Cycle Time
WIPS Aging in Years - Reaffirmed
Document Count
0
1
2
3
4
5
6
7
4
2
6
2
2
1
2
1
1
1
Materials, Processes and Parts Council-TEM
Fuels and Lubricants Council-TETDFLD
Motor Vehicle Council-TEV
Truck and Bus Council-TETC
Specialized Vehicle and Equipment Council-TER
Construction Agricultural and Off Road Machinery...
<1
<2
<3
<4
<5
<6
<7
<8
<9
<10
>=10

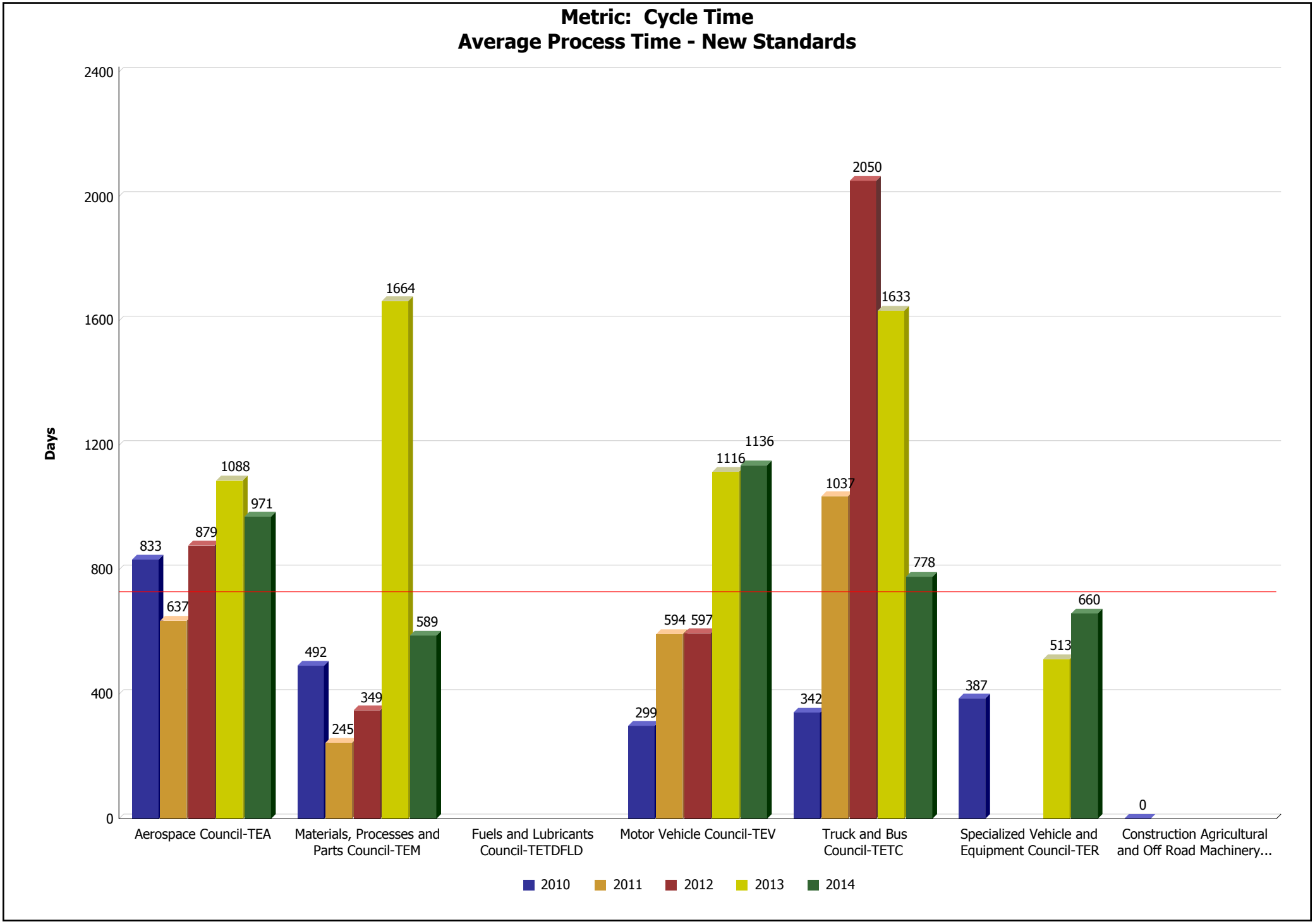
Metric: Cycle Time
Average Process Time - New Standards
Days
2400
2000
1600
1200
800
400
0
833
637
879
1088
971
492
245
349
1664
589
299
594
597
1116
1136
342
1037
2050
1633
778
387
513
660
0
Aerospace Council-TEA
Materials, Processes and Parts Council-TEM
Fuels and Lubricants Council-TETDFLD
Motor Vehicle Council-TEV
Truck and Bus Council-TETC
Specialized Vehicle and Equipment Council-TER
Construction Agricultural and Off Road Machinery...
2010
2011
2012
2013
2014

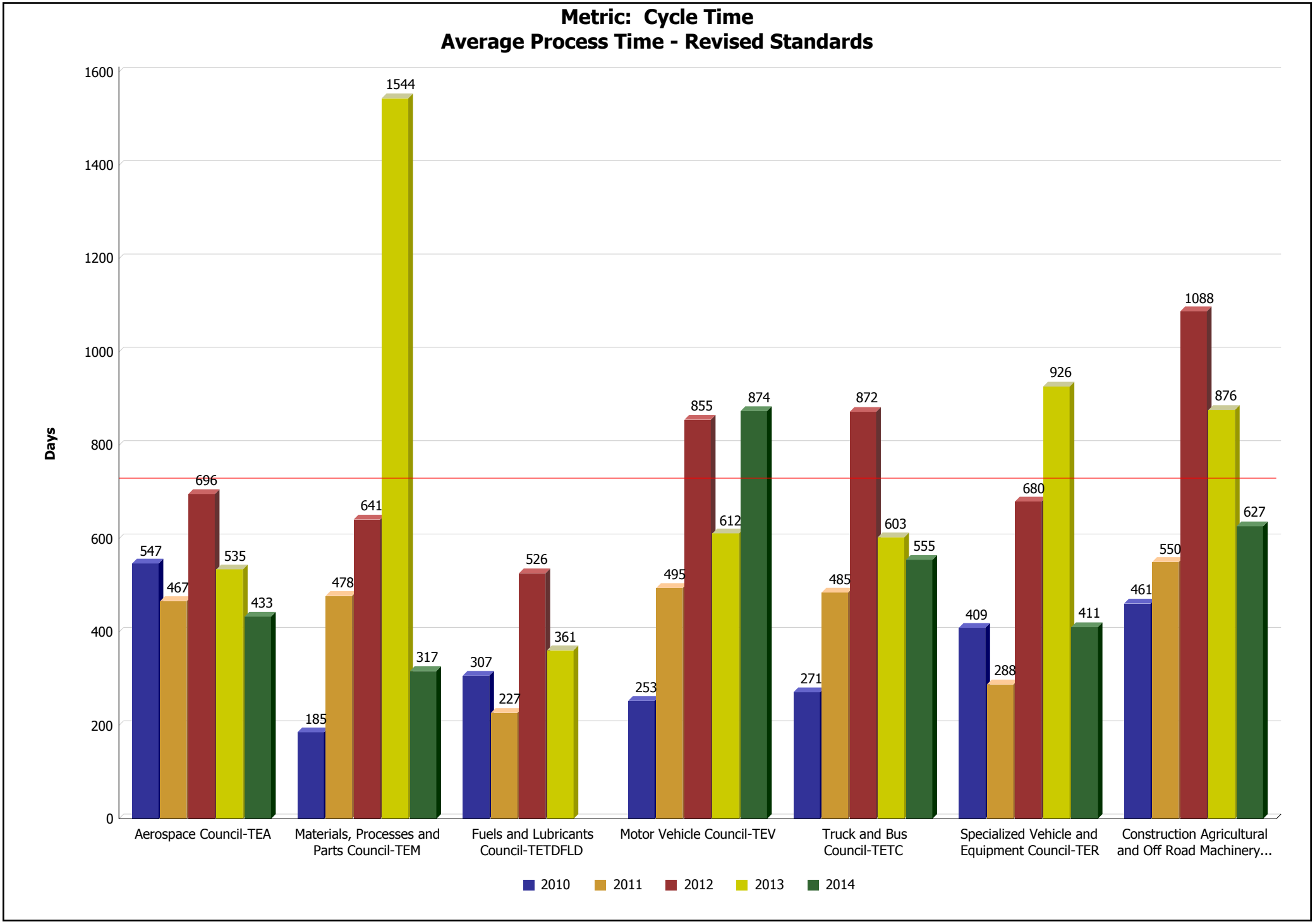
Metric: Cycle Time
Average Process Time - Revised Standards
Days
1600
1400
1200
1000
800
600
400
200
0
547
467
696
535
433
185
478
641
1544
317
307
227
526
361
253
495
855
612
874
271
485
872
603
555
409
288
680
926
411
461
550
1088
876
627
Aerospace Council-TEA
Materials, Processes and Parts Council-TEM
Fuels and Lubricants Council-TETDFLD
Motor Vehicle Council-TEV
Truck and Bus Council-TETC
Specialized Vehicle and Equipment Council-TER
Construction Agricultural and Off Road Machinery...
2010
2011
2012
2013
2014

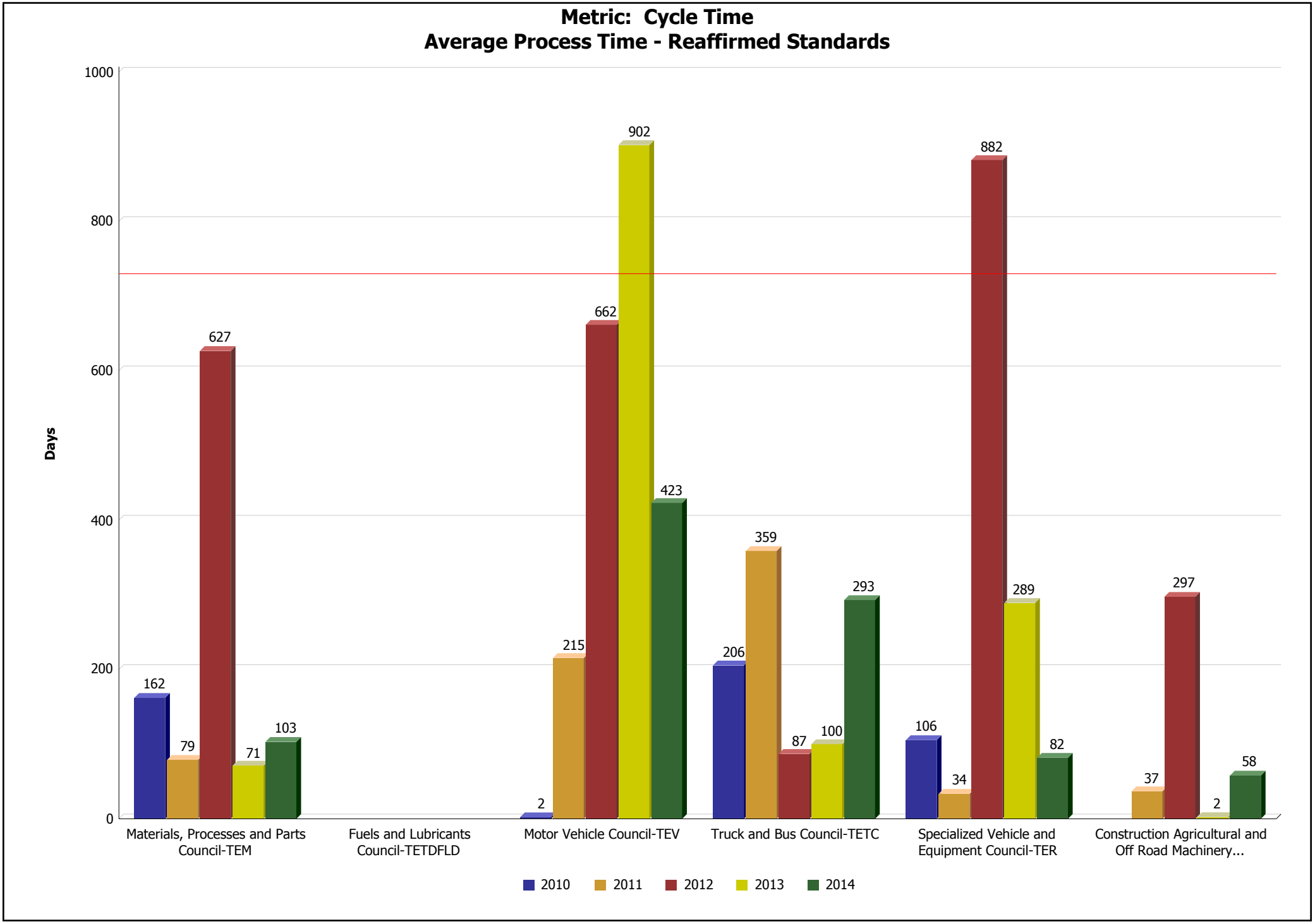
Metric: Cycle Time
Average Process Time - Reaffirmed Standards
Days
1000
800
600
400
200
0
162
79
627
71
103
2
215
662
902
423
206
359
87
100
293
106
34
882
289
82
37
297
2
58
Materials, Processes and Parts Council-TEM
Fuels and Lubricants Council-TETDFLD
Motor Vehicle Council-TEV
Truck and Bus Council-TETC
Specialized Vehicle and Equipment Council-TER
Construction Agricultural and Off Road Machinery...
2010
2011
2012
2013
2014

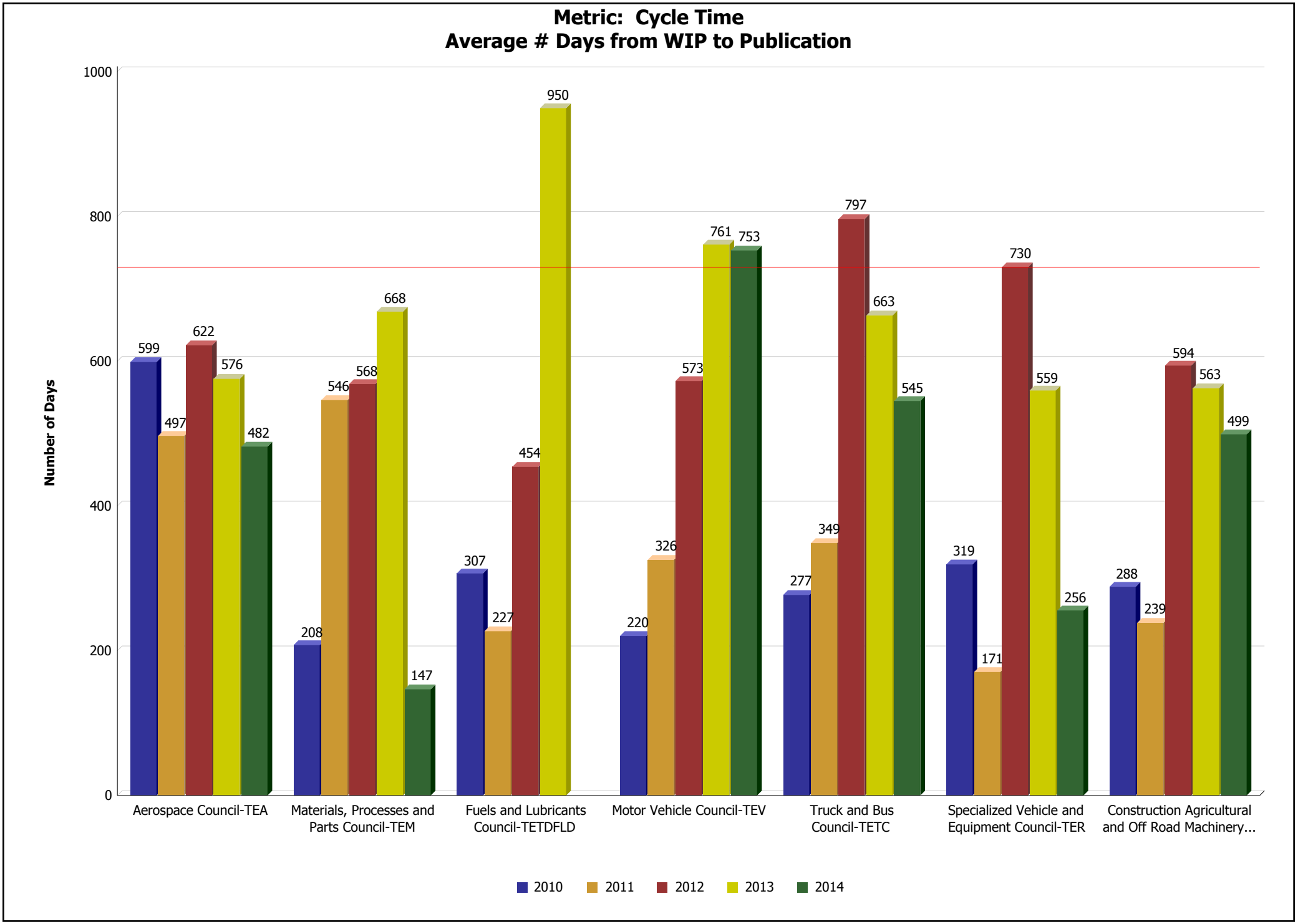
Metric: Cycle Time
Average # Days from WIP to Publication
Number of Days
1000
800
600
400
200
0
599
497
622
576
482
208
546
568
668
147
307
227
454
950
220
326
573
761
753
277
349
797
663
545
319
171
730
559
256
288
239
594
563
499
Aerospace Council-TEA
Materials, Processes and Parts Council-TEM
Fuels and Lubricants Council-TETDFLD
Motor Vehicle Council-TEV
Truck and Bus Council-TETC
Specialized Vehicle and Equipment Council-TER
Construction Agricultural and Off Road Machinery...
2010
2011
2012
2013
2014

FIVE YEAR REVIEW - AGGREGATE OF ALL TSB COUNCILS

TSB	Total Docs Maintained	Five Years Or Newer	Five Years or Newer %	Older than Five Years	Older than 5 Years %
At Time of Challenge	8,559	4,052	41%	4,437	59%
07/24/2014	8,877	5,944	67%	2,933	33%

STEPS TAKEN TO IMPROVE METRICS PERFORMANCE - AGGREGATE OF ALL TSB COUNCILS

Age of WIPs - TSB	<1	<2	<3	<4	<5	<6	<7	<8	<9	<10	>=10	Total WIPS
At Time of Challenge	823	309	360	308	113	77	68	55	44	13	95	2,265
As of 07/24/2014	776	372	353	194	149	122	104	55	8	19	20	2,172